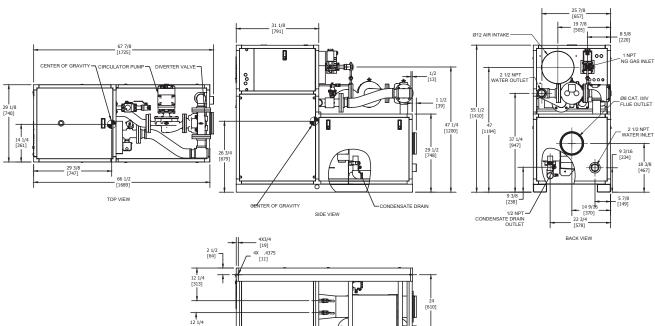
INDOOR UNIT

CODE OPTIONS

CSD-1 Manual Reset LWCO



BOTTOM VIEW

Notes:

Dimensions are approximate and should not be used to "rough-in" equipment.
 Dimensions are subject to change without notice.

BOILER CERTIFIED RATINGS & CAPACITIES

Fuel Type	Natural/Propane Gas	Total FLA	16.7* @ 230V
Input BTU/hr.	1,250,000 / 366 kW	Min. Gas Pressure Required	2" W.C.**
Output BTU/hr.	1,190,000 / 349 kW	Max. Gas Pressure Allowed	14" W.C.
Electrical Requirements	(L1, L2, NEU, GND)	Operating Weight	1,171 lbs. / 532 kg.
	208-240 VAC / 1 ph / 60 hz		

BOILER / WATER HEATER TRIM & CONTROLS

Main Gas Valve	Dungs MBC-SE	Air Switch	Cleveland NS2		
Firing Valve	1" Blower Motor		Fasco 1 hp		
Ignition Control	Honeywell RM7895C	Relief Valve - CW	3/4" x 3/4" set @ 125 psi		
Operating Control	HeatNet®	Relief Valve - CB	3/4" x 1" set @ 50 psi		
High Limit	Jumo	Flow Switch	TACO		
Main Ball Valve	1" Pilot Regulator		White-Rodgers 25m		
Economizer	RBI-1500	Circulator TACO 1935 (3/4 hp			
Mixing Valve	2 1/2"	By-Pass Piping	2 1/2"		

A.S.M.E.

ASME Sect IV Htg Surface	133.76 Sq. Ft. / 12.43 Sq. M.	Design Data	Max. 125 psig & 250°F	
Water Volume	4.7 gal. / 17.79 Liters			
Water Volume Secondary HX	5.9 gal. / 22.56 Liters			

* Includes pump

** For incoming gas pressures lower than 2" W.C. natural or propane, consult factory.

BOILER TEMPERATURE RISE / PRESSURE DROP

20°F / 11.1°C				25°F / 13.9°C			
Flow R	ate*** Total Loss**** F		Flow Rate***		Total Loss****		
GPM	L/s	Ft	kPa	GPM	L/s	Ft	kPa
108.8	6.9	10.6	31.7	87.0	5.5	8.2	24.5

*** Primary heat exchanger.

REP FIRM SUBMITTED BY

JOB NAME

ARCHITECT

ENGINEER

DATE

CONTRACTOR

**** Includes primary, secondary, mixing valve and piping.

WATER HEATER HOURLY RECOVERY CAPACITY (GPH & LPH)

40°F	22°C	60°F	33°C	80°F	44°C	100°F	56°C	120°F	67°C	140°F	78°C
3,583	13,543	2,388	9,028	1,791	6,771	1,433	5,417	1,194	4,514	1,024	3,869

FUTERA FUSION 1250

Category II or IV Appliance

(see Installation and Operation Manual for venting information)

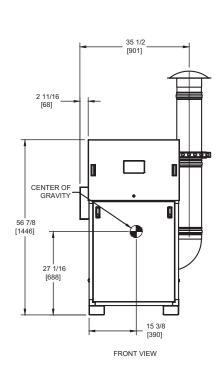
RELIABLE BOLD INNOVATIVE

A Division of Mestek, Inc. Westfield, MA 01085 (413) 568-9571



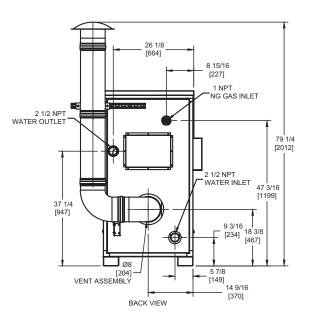
RSUB-99 REV H

OUTDOOR UNIT



29[°]1/2 [749] TOP VIEW 77 1/16 [1957] 68 15/16 [1750] 45 [1143] 1 1/2 [38] CENTER OF GRAVITY 000000 30 11/16 [25] [780] 66 1/2 [1689] 1 3/8 [36] SIDE VIEW 4X 3/4 [19] 2 1/2 [64] 4X .438 [11] 12 5/16 [313] 1 24 [610] 12 5/16 [313] BOTTOM VIEW

67 11/16 [1719]



FUTERA FUSION 1250

Notes:

- Dimensions are approximate and should not be used to "rough-in" equipment.
 Dimensions are subject to change without notice.

RSUB-125 REV D